03_Development and Revitalization Strategies for Traditional Markets in Bali

by Giantari Iga Kt


Submission date: 27-Mar-2019 04:30PM (UTC+0700)

Submission ID: 1100679198

File name: 03_RevitLization.pdf (484.03K)

Word count: 7807

Character count: 44315



International Journal of Social Economics

ISSN: 0306-8293

Publish open access in this journal

Full text online

Content: Table of Contents | Latest Issue RSS | SSS

Information: Journal information | Editorial Team | Author Guidelines

Other: Journal News (inc. calls for papers) | Sample article | Recommend this journal

Search in this title:



Emerging Sources
Citation Index
SCOPUS

CiteScore 2017: 0.55

CiteScoreTracker 2018: 0.21 (Updated Monthly)

Editorial team

Editor-in-Chief

Professor James Connelly
Institute of Applied Ethics and Department of Politics, University of Hull, UK j.connelly@hull.ac.uk

Editorial Assistant

James Pearce University of Hull, UK J.Pearce@2010.hull.ac.uk

Associate Editors

Dr Peter Daniels, Griffith University, Australia

Dr Roberto Dell'Anno, University of Salerno, Italy

Dr Evelyn S. Devadason, University of Malaya, Malaysia

Dr Damiano Fiorillo, University of Naples, Italy

Professor Terence M. Garrett, The University of Texas Rio Grande Valley, USA

Dr Travis Gliedt, University of Oklahoma, USA

Dr Stefan Mann, Federal Research Station Agroscope, Switzerland

Dr John Marangos, University of Macedonia, Greece

Dr Patrick L. O'Halloran, Monmouth University, USA

Dr Mona Ray, Morehouse College, USA

Dr Julian Roche, mhc international, UK

Dr Raymond Swaray, University of Hull, UK

Dr Chor Foon Tang, Universiti Sains Malaysia, Malaysia

Professor Marc von der Ruhr, St. Norbert College, USA

Dr Richard Woodward, Coventry Business School, UK



Valerie Robillard vrobillard@emeraldgroup.com

Content Editor

Simon Buckley sbuckley@emeraldgroup.com

Editorial Advisory Board

Professor Morris Altman, Newcastle Business School, The University of Newcastle, Australia

Dr James Alvey, Massey University, New Zealand

Dr Josef Barat, Ministry of Transportation, Brazil

Professor Richard L. Brinkman, Economics Department, Portland State University, USA

Professor Colin Tyler, University of Hull, UK

Professor Alberto De Sanctis, *University of Genoa*, *Italy* Dr Floreal Homero Forni, *Centro de Estudios e Investigaciones Laborales del CONICET*, Argentina

Professor Thomas Jeannot, Gonzaga University, USA

Professor Patrick McNutt, Indecon Consultants, Dublin; and, Institute for Financial Management, University of Wales, UK

Dr Daniel O'Neil, Department of Political Science, The University of Arizona, USA

Dr Manfred Prisching, Karl-Franzens-Universität Graz, Austria

Distinguished Professor Rati Ram, Illinois State University, USA

Professor Stylianos A Sarantides, University of Piraeus, Greece

Professor Udo E. Simonis, WZB Science Center Berlin, Germany

Professor Emeritus Dr Clem Tisdell, University of Queensland, Australia

Professor Wilfred Ukpere, University of Johannesburg, South Africa

Dr Matti Viren, University of Turku, Finland

Professor Jimmy Weinblatt, Department of Economics, Ben Gurion University, Israel

Professor Zhang Wenxian, Fudan University, People's Republic of China

Professor Laszlo Zsolnai, Budapest University of Economic Sciences, Hungary

Table Of Contents: Volume 45 Issue 7

Published: 2018, Start page: 1010
Icon key: You have access to this item Backfile Earlycite Abstract only Select all Open access
Add to Marked List Track Citations Email to a Friend Send to Citation Mgr
Could formalized State Business Relations lead to economic growth? Business participation government representation and institutions 10 Dhamed Ismail Sabry (pp. 1010 - 1029) Keywords: Institutions and institutional analysis, Economic growth, Formal State Business 3 elations Type: Research paper
Abstract HTML PDF (244 KB) Reprints and Permissions
Neoliberalism, ambiguity and the rise of populist movements 2isling O'Donnell (pp. 1030 - 1041) Keywords: Neoliberalism, Inequality, Trump, History of economic thought, Political theory Populism Type: Conceptual Paper
3 Abstract HTML PDF (159 KB) Reprints and Permissions
Why research is needed in women entrepreneurship in India: a viewpoint cheta Agarwal, Usha Lenka (pp. 1042 - 1057) Keywords: India, Entrepreneurship, Women entrepreneurship, Uttar Pradesh, Uttarakhand Type: Viewpoint

Abstract HTML PDF (396 KB) Reprints and Permissions
Delopment and revitalization strategies for traditional markets in Bali I. Gusti Ayu Ketut Giantari, Ida Bagus Ketut Surya, Ni Nyoman Kerti Yasa, Ida Bagus Anom Yasa (pp. 1058 - 1070) Yeywords: Development strategies, Bali, Revitalization strategies, Traditional markets Type: Research paper
Abstract HTML PDF (211 KB) Reprints and Permissions
Examination of intergenerational occupational mobility among Indian women Akanksha Choudhary, Ashish Singh (pp. 1071 - 1091) Seywords: India, Women, Intergenerational occupational mobility Type: Research paper
Abstract HTML PDF (245 KB) Reprints and Permissions
They earn and send; we spend: consumption patterns of Pakistani migrant households Innaid Ahmed, Mazhar Mughal, Inmaculada Martinez-Zarzoso (pp. 1092 - 1108) Reywords: Pakistan, Consumption patterns, Expenditure, Domestic remittances, International mittances Type: Research paper
Abstract HTML PDF (223 KB) Reprints and Permissions
Farmer knowledge and willingness to pay for soil testing in Haiti

Senakpon Kokoye, Joseph Molnar, Curtis Jolly, Dennis Shannon, Gobena Huluka (pp. 1109 -1321) Keywords: Structural equation model, Theory of planned behaviour, WTP, MIMIC model, Hybrid choice model, Soil testing benefits Type: Research paper 3 Abstract HTML PDF (334 KB) Reprints and Permissions Financial inclusion and socioeconomic development: gaps and solution ailesh Rastogi, Ragabiruntha E. (pp. 1122 - 1140) Keywords: Online banking, Economic development, Financial inclusion, Financial literacy, emonetization Type: Research paper Abstract HTML PDF (379 KB) Reprints and Permissions





International Journal of Social Economics

Development and Pevitalization Strategies for traditional markets in Bali Giantari I Gusti Ayu Ketut, Ida Bagus Ketut Surya, Ni Nyoman Kerti Yasa, Ida Bagus Anom Yasa,

Article information:

To cite this document:

Giantari I Gusti Ayu Ketut, Ida Bagus Ketut Surya, Ni Nyoman Kerti Yasa, Ida Bagus Anom Yasa, '1evelopment and Revitalization Strategies for traditional markets in Bali", International Journal of Social Economics, https://doi.org/10.1108/IJSE-09-2017-0414

Permanent link to this document

https://doi.org/10.1108/IJSE-09-2017-0414

Downloaded on: 05 June 2018, At: 05:25 (PT)

References: this document contains references to 0 other documents.

To copy this document: permissions@emeraldinsight.com

Access to this document was granted through an Emerald subscription provided by emerald-srm:178665 []

For Authors

If you would like to write for this, or any other Emerald publication, then please use our Emerald for Authors service information about how to choose which publication to write for and submission guidelines are available for all. Please visit www.emeraldinsight.com/authors for more information.

About Emerald www.emeraldinsight.com

Emerald is a global publisher linking research and practice to the benefit of society. The company manages a portfolio of more than 290 journals and over 2,350 books and book series volumes, as well as providing an extensive range of online products and additional customer resources and services.

Emerald is both COUNTER 4 and TRANSFER compliant. The organization is a partner of the Committee on Publication Ethics (COPE) and also works with Portico and the LOCKSS initiative for digital archive preservation.

*Pelated content and download information correct at time of download.

Development and Revitalization Strategies for Traditional Markets in Bali

I Gusti Ayu Ketut Giantari¹, Ida Bagus Ketut Surya¹, Ni Nyoman Kerti Yasa¹, Ida Bagus Anom Yasa²
Department of Management, University of Udayana, Denpasar, Indonesia
Department of Accounting, Bali State Polytechnic, Denpasar, Indonesia

Abstract:

Purpose - The objectives of this research are to find out: 1) strengths/weaknesses, environmental opportunities/threats encountered by traditional market; 2) traditional market business position; 3) proper business strategy to be applied by traditional market and its implication on marketing strategy.

Design/methodology/approach – The population in this research was policy makers in Bali Province, in relation to the development and revitalization planning of traditional market, and traders doing their activity in traditional market. The data analysis used Internal and External Strategic Factor Matrix (IE).

Findings - Key external strategic variables that pose both current and future threats are information technology, bargaining power with buyers, and competitors. The key internal strategic variables which are included both present and future strengths are product quality, product variety offered, uniqueness of products offered, affordable product prices, bargaining process, strategic market location service speed, and vast parking lot. Based on the business position of present Denpasar traditional market which is in quadrant V, while in the future it will be in quadrant II, thus the strategy properly applied is the proper competition strategy to be grown and built.

Implication and Limitations: a) the research was only conducted to traditional markets in Bali, thus it cannot be generalized to wider areas, and b) this research used survey method where the data collection process was done in a certain point of time or cross section, whilst the environment would experience extra quick changes. Therefore, it is important to do this research in the future.

Originality/value - The originality for this paper shows the comprehensively Development Strategies, Revitalization Strategies in Traditional Market, by using SWOT and IE Matrix Analysis, and research location which is conducted in Bali that has different tourist condition and potentials from other regions.

Keywords: Development Strategies, Revitalization Strategies, Traditional Markets, Bali

1. Introduction

The development of traditional markets in Bali is characterized by extremely strict competition: the increasing number of modern market entities, such as hypermarkets and mini markets. The traditional market advantages which are not owned by competitors are: 1) the most accessible trading centers for lower class traders; 2) merchandise being offered includes nearly all types of community needs. Good organizational reputation in domestic market is able to increase local revenue (Ahmed et al., 2006). However, the weakness is that the ability of the traders' human resources and market managers in terms of technical and managerial are very limited (Lukman et al., 2012). The traders are also lack of understanding about consumer behavior.

The traditional market revitalization is a government program through the Ministry of Trade and State Ministry of Cooperatives and Small Enterprises with the goals of empowering micro business actors who grow in markets with neither proper, healthy, clean comfortable business transaction facilities nor facilities owned and managed by the traders themselves in the cooperatives business (Harian Rakyat Kalbar, 2012). Micro-enterprises are acknowledged to have a highly pivotal role in a country's economic development - and there have been plenty of studies supporting it (Kalpande et al., 2010).

There are two steps commonly done to develop traditional markets: renovation and revitalization. Renovation is an activity related to the improvement of building physical quality, whilst revitalization is the re-conceptualization of building system, both internally and externally. The main focus of revitalization is on the conceptualization of building system. Besides internal market, revitalization is performed to integrate the market with its external scope (Djatmiko, 2011 in Paramita & Ayuningsasi, 2012).

Strategic planning is defined as company's activity to look for company's internal strengths and the company's external strengths (opportunities and

threats) within a market. The activities include prudent observation observation, inflation rate regulation, business cycle, consumers' desire and expectation, as well as other factors that can identify opportunities and threats (Rangkuti, 2003).

The application to determine the main strategy based on the concept of Davis (2011) can be conducted via selection of several matrix models, including: SWOT Matrix (Strength Weakness Opportunity Threat), SPACE Matrix (Strategic Position and Action Evaluation), BCG Matrix (Boston Consulting Group), GE Matrix (General Electric), IE Matrix (Internal-External) and Grand Strategy Matrix.

The objectives of this research are to find out: 1) strengths/ weaknesses, environmental opportunities/ threats encountered by traditional market; 2) traditional market business position; 3) proper business strategy to be applied by traditional market and its implication on marketing strategy. Several studies on development of marketing, strategy, and revitalization have been conducted by Cravens et al. (2000); Padilla and Eastlick (2009); Ewing, Fowlds, and Shepherd (1995); Hew, Tong, and Goh (2014); Sheth (2017). Several previous studies were used as references in this research, such as the Development strategies by Amado, et al., (2017); Denning (2017); Gebauer, et al. (2017); Holmes & Knight (2017); Mohamed, et al. (2017); Liu (2017); P23ce & Pearce (2017); Revitalization Strategies by Arruda & Krutkowski (2015); Bowers, et al., (2017); El-Bassiouny, et al., (2017); Mattila (2017); Pisano, et al. (2017); Simone & Tunisini (2017); Traditional Market by Alonso (2017); Aznar & Roig (2017); Dikova, et al. (2017); Haryanto, et al. (2017); Pal & Aneja (2017); Sotiriadis (2017); Turker & Ozmen (2017); SWOT Analysis by Arruda & Krutkowski (2015); Blundo & et al., (2017); Kumaraswamy, et al. (2017); Turker & Ozmen (2017); Internal External (IE) Matrix Analysis by Balsubramanian & Sarkar (2017); Hamilton & Alexander (2016); Secundo, et al. (2017). The originality for this paper shows the comprehensively Development Strategies, Revitalization Strategies in Traditional Market, by using SWOT and IE Matrix Analysis, and research location which is conducted in Bali that has different tourist condition and potentials from other regions.

2. Literature Review

Vision, Mission and Objective. The vision owned by a company is an aspiration about the future which is desired to be realized by all personnel of the company, starting from the top to lowest rank – and even the helper. Future aspiration in the minds of the founders that roughly represent all members of the company is called a vision (David, 2016). The next step is to make a mission. In the opinion of Kotler (2012), mission is a written translation regarding the vision to make it easier or clearer to understand for all staffs of the company. Objective is a qualitative statement about the state/results to be achieved in the future.

The Comprehension About Company's Environment. Company's environment consists of internal environment and external environment. The external environment greatly affects the sustainability of the company. David (2016) divides the external environment of three interconnected categories: remote environment, industrial environment and operating environment. All of these environmental factors provide a number of opportunities and threats to the company.

External Environment. The analysis of the external environment is a process used by major strategic planning to evaluate the environmental sector in determining opportunities or threats to the company (David, 2016). External environment consists of actors that come from the outside of the company, where the external environment is divided into three interrelated sub-categories: factors in the distant environment, factors in the industrial environment and factors in the operational environment. Jointly, these factors form the basis for opportunities and threats encountered by the company in its competitive environment.

Internal Environment. Umar (2001) states that the comprehension about the company's internal condition is the line factor in the use of an effective strategy. The formulation of company strategy must consider the strengths and weaknesses owned by the company. One of the simplest ways to understand and analyze the company's internal environment is through functional approach (Amirullah, 2015). According to this approach, the competition (strengths and weaknesses) of the company can be seen in varying business functions which exist and are carried out in the company, for instance the marketing function, financial function, human resource function, and production function.

Strategic Planning. Strategic planning is defined a company's activity to look for conformity between the company's internal strengths and external forces (opportunities and threats) of a market. Meanwhile, the activities include prudent observation of competition, regulation, inflation rate, business cycle, consumers' desire and expectations and other factors that are able to identify opportunities and threats (Rangkuti, 2003). Determination of the main strategy is done through the use of several matrices with three stages of implementation: the data collection phase, analysis phase and decision-making phase.

Strategy Selection. The application to determine the main strategy based on the concept of David (2011) can be conducted via selection of several 12 atrix models, including: SWOT Matrix (Strength Weakness Opportunity Threat), SPACE Matrix (Strategic Position and Action Evaluation), BCG Matrix (Boston Consulting Group), GE Matrix (General Electric), IE Matrix (Internal-External) and Grand Strategy Matrix.

IE (Internal-External) Matrix. This model is used to measure the size of opportunities or threats encountered by companies in an industry, and also to assess the size strengths or weaknesses factors of business owned by the companies. Below are the steps in developing the external and internal strategy factors matrix.

a) Measuring the Value of External Strategic Factors

The measurement of the external factor value is performed by the following process: a) determination of the company's external strategy factors, b) the weight proportion for all factors should not exceed 1.00 or 100% to find what factors which are the most dominant; c) each factor is rated from 1 to 4. 1 = big threat, 2 = small threat, 3 = small opportunity, and 4 = big opportunity, d) each factor weight is multiplied by each rating to obtain weight score, d) adding up weight score of all factors to obtain total weight score.

b) Measuring of Value of Internal Strategic Factors

The measurement of internal strategic factor is performed by the following process: a) determination of internal strategic factors of the company, b) the weight proportion for all factors should not exceed 1.0 or 100%, to understand which factors are the most dominant; c) each factor is rated from 1 to 4. 1= main weakness, 2 = small weakness, 3 = small strength, and 4 = main strength. Each factor weight is multiplied by the each rating to obtain weight score, d) adding up weight score of all factors to obtain total weight score.

c) Determining Corporate Strategy

The next step is the total weight score of internal and external strategy factors included in the IE Strategy Matrix model diagram to determine the applicable strategy policies. Figure 1. IE Strategy Matrix is presented below:

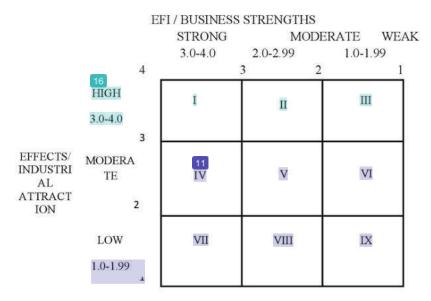


Figure 1. *IE Strategic Matrix* Source: David (2016)

The diagram can identify 9 cells of company strategy, but in principle, these nine cells can be grouped into three main strategies: a) grow and build, namely cells I, II, and IV. The strategy used is intensive strateg 32 n this strategy, the only action that can be done is market penetration – finding out greater market share for existing products or services, through more vigorous marketing efforts. Or it can be done by conducting market development in the sense of introducing existing products or services to new geographical areas. It can also use integrative strategies. Bac 20 rd integration means seeking ownership or improving control of the supplier company. Forward integration means gaining ownership or control over a distributor or retailer. Horizontal integration means seeking ownership or control over competitors b). keeping and maintaining: cells III, V and VII. Action that can be taken in this strategy is to penetrate the market and product development. C). Harvest or divestment. Those included in this strategy are cells VI, VIII and IX. The action that can be taken in this harvest or divestment strategy is to sell a part or entire company.

Strategy Level. In a company, there are three levels of strategies: a. Corporate Level Strategy. In the opinion of Andrews (in Rangkuti, 2001) what is meant by corporate strategy is a strategy arranged in a business, where companies will compete with methods to change the distinctive competence into competitive advantage. This strategy is formulated by top management that regulates the organizational activities and operations which have more than one line or business unit. The important thing at this level is to define the corporate mission; which business is being engaged in by the company; what goals and expectations of the business are; how to allocate the existing resources to achieve those goals; and what equally important is to plan the new business by cutting down old product.

b. Business Unit Level Strategy. Strategies at this level are more directed at managing the activities and operations of a particular business. Basically the strategy at this level seeks to determine the approach that a business should use in its market, and the method to execute that approach by utilizing existing resources and under certain market conditions. The main thing includes how the company's business competes in its market, what products

or services to offer, which customer target to serve, and how to distribute resources in the business. According to Kotler (2012), this strategy includes: 1) Low cost advantage, 2) Strategies to emphasize costs as low as possible in order to compete in selling price; 3) Differentiation, the company tries to be unique in the industry in several dimensions appreciated by buyers; 4) Focus, emphasizing the selection of narrow competitive competition within an industry, including focus on cost advantage and focus on differentiation.

c. Functional Level Strategy. According to Umar (2001), the functional level strategy is a more operational strategy that leads to the framework of company functions (traditionally it is composed of research and development, finance, production and operation, marketing, personnel or human resources) that can support strategy at the business unit level. At this level, this strategy is formulated to be more specific, depending on the functional activities of the management. If the enterprise level has established a strategy to create new activities at the business level, such as the purchasing unit, the functional strategy is structured to refer to all purchasing activities, such as setting standard price strategy based on a certain percentage of profit margin for each type of item purchased. This functional strategy is more operational because it will be directly implemented management functions under its responsibility, for instance production/ operational management function, marketing management function, financial management function, and human resource management function.

3. Methodology

Designs. The present research used descriptive analysis, namely a search effort and disclosure of relevant information contained in the presentation data which was shorter and simple, eventually leading to the need for explanation and interpretation (Simamora, 2004). The analysis of the company's internal environment was described in Internal Factor Evaluation (IFE) matrix and the company's external environment analysis was described in the External Factor Evaluation (EFE) matrix. Starting from IFE and EFE matrices, a combination of SWOT matrices was then performed. The research was conducted on the traditional market in Bali and the research object was the development strategy of cultural-based testing to the present the search object was the development strategy of cultural-based testing the search object was the development strategy of cultural-based testing the search object was the development strategy of cultural-based testing the search object was the development strategy of cultural-based testing the search object was the development strategy of cultural-based testing the search object was the development strategy of cultural-based testing the search object was the development strategy of cultural-based testing the search object was the development strategy of cultural-based testing the search object was the search object was the development strategy of cultural-based testing the search object was the search object was

Population and Samples. The population in this research was policy makers in Bali Province, in relation to the development and revitalization planning of traditional market, and traders doing their activity in traditional market. From the 34 traditional markets already revitalized, there were 18 traditional market managers and 2 experts (from Department of Industry and Commerce, Level 1 Regional Government of Bali) used, thus that the total respondents were 20 people. The determination of respondents made as samples was taken based on convenience sampling, i.e. ease to be found and interviewed.

The data collection method employed was direct interviews with policy makers at Level 1 Regional Government of Bali, Department of Industry and Commerce, and traditional market managers. The interview technique used Delphi method, consisting of three stages: 1) asking the identification of key variables, both internally and externally that affect company performance, 2) giving weight (importance level) for each variable, 3) giving assessment on important variables that affect traditional market performance (with a score from 1 to 4). The data analysis used Internal and External Strategic Factor Matrix (IE). This study uses an interview instrument, not using a questionnaire, so no validity test and instrument reliability is required

4. Result and Discussion

4.1. External Strategic Environmental Analysis

The Description of Current and Future External Environment. The design of the traditional market development strategy in Bali Province involves 4 stages: 1) conducting analysis and diagnosis of external strategic environment, both at present day (2017) and future (2018-2022); 2) conducting analysis and diagnosis of current and future internal strategic environment; 3) determining the business position; 4) formulating alternative business strategies and implications on marketing strategies.

Analysis and Diagnosis of Present External Strategic Environment. What is meant by today is the year 2017 - a condition and situation now being faced by traditional market business in Bali Province in doing their activity. To conduct an analysis of the external environment – namely environmental opportunities and threats, interviews were conducted with 18 traditional market heads and 2 experts from Department of Industry and Commerce, Level 1 Regional Government of Bali as a policy maker in the development of traditional markets in Bali Province. From the 20 people who have been successfully interviewed, 9 key external variables that affect the performance can be identified. These 9 variables are the income level per capita of Bali population, the inflation rate in Bali, the level of economic growth in Bali, Government Regulation, security stability, public attitude towards traditional market, information technology, bargaining power with buyer and competitor. The next analysis determines the size of effect or weight of each variable and the value (rating) reflecting the condition of each variable. Lastly, the combination of weight and ratings that generally depicts whether traditional market condition in Bali Province have opportunities or threats.

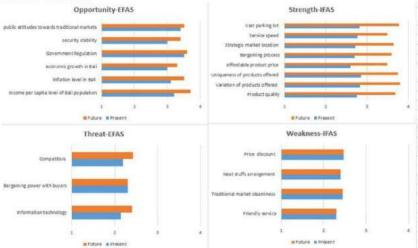


Figure 1: EFAS-IFAS Analysis Summary

From the weighting of each variable, then it appears that there are three indicators that have the greatest effects on the performance of traditional markets: competitors with a weight of 0.15 (15%), bargaining power with buyers at 0.14 (14%), and income level per capita of Bali population at 0.13 (13%), whereas six other factors have varying effects between 8 percent and 9 percent.

Rating is the respondents' perception on the importance level of each factor that affects the performance of companies of which value is between 1 and 4. In Figure 1 (left-above) can be seen that there are six factors which become opportunities: income per capita level of Bali population, inflation rate in Bali, economic growth in Bali, Government Regulation, security stability and public attitude towards traditional markets. There are three

factors which become threats: information technology, bargaining power with buyers, and competitors.

The next calculation determines the weight score of each indicator by multiplying the weight with the rating. From the calculation of the overall weight score of existing indicators, the result shows 2.51.

This figure (2.51) indicates that the external condition of traditional markets in Bali Province in general is at small opportunity, as it is greater than 2.50, where the total weight score which is between 1.00 - 2.50 includes threats, and 2.51 - 4.00 includes opportunities. More results on weight, rating and weight score are presented in Figure 1 EFAS (left side).

Analysis and Diagnosis of Future External Environment. The next step is to make assessment/ perception on the prediction of future external strategic environment that can affect the performance of traditional markets (viewed from the economic environment, government policy, public attitude and competitors). The prediction results of these variables and the size of the weight can be seen in Figure 1 (left side). In accordance with the predictions made by respondents, it can be explained that the greatest effects of competitor variables on the performance of traditional markets has each weight of 0.17 (Figure 1 (left side)). Meanwhile, the second most influential variable is the income level per capita of Bali population with weight of 0.13. As for variable that has the third largest effects is the bargaining power of the buyer with a weight of 0.12. Meanwhile, other variables have an effect between 0.08 and 0.11.

Furthermore, it is predicted that future external strategic assessment/external strategic environment perception is able to affect performance of traditional markets. The indicator with the highest rating is income level per capita of Bali Province population with rating of 3.70; whilst the second one is government regulation of 3.60, and inflation rate in Bali and public attitude towards traditional market with rating of 3.50.

The next calculation determines the weight score of each indicator by multiplying the weight with the rating. From the calculation of the overall weight score of existing indicators, thus the calculation results show the value of 2.67. This figure demonstrates that the external condition in general is opportunities, because they are greater than 2.50, where the total weight score is between 1.00 - 2.50 including the threat, and 2.51 - 4.00 including the opportunities.

The complete result regarding weighted prediction, rating and weighted values are presented in Figure 1 (left side) of the future EFAS (External Factor Analysis Summary) as follows.

The Analysis and Diagnosis of Present Internal Strategic Environment. The determination of key internal strategic factors that affect company performance is carried out using Delphi Method. There are three stages in this method: 1) giving opportunity to policy makers and traditional market managers to identify key internal strategic factors that affect company performance; 2) giving suggestion so that each indicator is given with a weight that shows the size of the variable's effect towards the performance of the company, which is 1 or 100 percent in total; 3) giving an assessment or rating of the indicators that show the importance of these variables in determining the company performance; 4) determining the weight score by multiplying it with weight and rating.

In the use of these four stages, the first step is to identify key internal strategic factors that affect the company's performance. From the interview results to respondents, 12 indicators identified are the interpretation of the marketing mix (marketing mix) offered by traditional markets. From product (product quality, product variety, product uniqueness offered); price (affordable product price, bargaining process); place (strategic market location, vast parking lot, traditional market hygiene and neat product arrangement); promotion (the discount given); distribution (strategic market location); personal (friendly

service); management process (service speed); and physical evidence (market cleanliness, vast parking lot)

The interview results with respondents show that the indicator of bargaining process has the greatest influence on the performance of traditional markets with a weight of 0.13 (13 percent). Meanwhile, the indicators that have the second and third major effect are the variety of products offered, the availability of vast parking lot with each weight of 11 percent. For other indicators, they have weights with variations from 0.07 to 0.10.

The third stage of the Delphi method is done by giving rating to all 12 indicators. From the respondents' answers, it appears that the uniqueness of the product offered has the highest rating of 2.85, whilst the variation of product offered with the highest rating is 2.83, and the indicator assessed by respondents has the third highest rating is vast parking lot with a rating of 2.82. These three ratings show that they are in important perspective by respondents. As for other indicators, they are in rating value range from 2.30 to 2.77.

The last stage is the determination of the weight score done by multiplying the weight with the rating. From the calculation result, it appears that the total weight score is 2.66. This figure indicates that the internal condition of traditional markets in Bali is generally strong because they are greater than 2.50, where the total weight score from 1.00 to 2.50 is categorized weak, and 2.51 - 4.00 is categorized strong.

All the calculation of weight, rating and weight score is presented in Figure 1 (right side)- Internal Factor Analysis Summary.

The Analysis and Diagnosis of Future Internal Strategic Environment. In line with analysis of the external environment, the future prediction is also made for internal environment. The objective of the prediction is to estimate the future internal indicators (2018-2022) according to the respondents' estimation. Therefore, appropriate strategies for the future can be designed. Figure 1 (right side) shows the calculation of the weight, rating and weight score of key internal strategic factors that affect the performance of traditional markets.

Meanwhile, the indicator that has the highest weight is the affordable price with a weight of 0.12, meaning that this indicator has a 12 percent effect on the performance of traditional markets. The service speed with the second highest weight is at 0.11, showing that this indicator has effect of 11 percent on the performance of traditional markets in Bali. The indicator that has the third highest weight is the product variation with a weight of 0.10, meaning that the indicator has an effect at 10 percent each on the traditional market performance. Meanwhile, other indicators have weight with a range from 0.06 to 0.09. Thus the total of the overall indicator is 1.

Subsequently, the respondents make prediction on the rating level of each indicator. From the average calculation, the product variation being offered has the highest rating of 3.80. Furthermore, the availability of vast parking lot has the second highest rating with a weight of 3.78. The indicator of the product uniqueness being offered has the third highest rating of 3.75. Meanwhile, other indicators have ratings which range from 2.3 to 3.68.

The calculation result of weight scores of all indicators is 3.32. This figure indicates that the future internal condition of traditional markets in Bali is generally stronger because it is greater than 2.50, where the total weight score which ranges 1.00 - 2.50 is categorized weak, and 2.51 - 4.00 is categorized strong. In details, IFAS table is shown in Table 5.

Strategic Position of Traditional Markets in Bali Province. The determination of strategic positioning of the company is performed after analyzing the internal and external environment by moving the total weight score into Market Attraction Matrix - Company Competitiveness. At present time, the total weight score for EFAS is 2.51, whereas for IFAS is 2.66. For the present time (2017), therefore the company position on the matrix is in

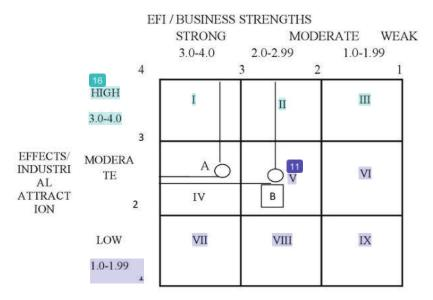


Figure 2. Strategic Position of Traditional Market Source : processed data

Strategic Formulation of Traditional Markets in Bali Province. Figure 2 shows that present traditional tegic position (2017) is in Quadrant V, the appropriate strategy applied in this cell is hold and maintain, consisting of market penetration and product development. For the future the business position changes to Quadrant II, namely Grow and Build - which consist of market penetration strategy, market development, and product development. Penetration strategy is a market breakthrough strategy, implying that it keep serving the existing market with the use of various promotions. However, the promotion does not seem to be widely done by traders in traditional markets – due to the bargain between the seller and the buyer. Market development strategy is a traditional market activity to develop new markets with existing products. Meanwhile, the product development strategy is a strategy to develop new products in the existing market.

Strategy Formulation of Traditional Markets in Bali Province. Based on the appropriate business strategy, and when it is being applied to mix service marketing strategy, thus it can be formulated as follows: a) product strategy is to offer unique products and daily needs products that accommodate local culture; b) price strategy offers competitive and affordable price for consumers. Bargaining culture should be maintained because it is the uniqueness of markets, especially for mothers who like to bargain; c) distribution strategy, it focuses more on strategic location to offer daily needs, close to community place. Provision of vast parking lot, good traders arrangement, and neat stuffs arrangement to facilitate the buyers (consumers) to obtain the required product; d) promotion strategy, to communicate various types of products produced to the public, through print media or electronic media; e) Promotional activities in traditional markets are not commonly done by traders because they rely on bargaining activities for transactions. They should have started sales promotion, for example by giving a discount or free gift for the product purchase in large quantities; f) management process strategy is to provide swift service when consumers come and make

purchases; g) personal strategy, serving the buyers in a friendly manner, so they feel satisfied and eventually make repeat purchases; h) physical evidence strategy, keeping the cleanliness of traditional market's physical environment so that the buyers feel comfortable to shop in traditional markets.

Limitations. The limitations of this research are: a) the research was only conducted to traditional markets in Bali, thus it cannot be generalized to wider areas, and b) this research used survey method where the data collection process was done in a certain point of time or cross section, whilst the environment would experience extra quick changes. Therefore, it is important to do this research in the future.

5. Conclusions and Recommendations

Conclusions. Based on the results, the conclusions made are (a) The key external strategic variable that represents both current and future opportunities are the income level per capita of Bali population, the inflation rate in Bali, economic growth rate in Bali, Government Regulation, the stability of security and public attitude towards the traditional market. Key external strategic variables that pose both current and future threats are information technology, bargaining power with buyers, and competitors, (b) The key internal strategic variables which are included both present and future strengths are product quality, product variety offered, uniqueness of products offered, affordable product prices, bargaining process, strategic market location, service speed, and vast parking lot. Meanwhile, the key internal strategic variables which are included the weakness are friendly service, cleanliness of traditional markets, and neat arrangement of the stuffs, (c) Based on the business position of present Denpasar traditional market which is in quadrant V, while in the future it will be in quadrant II, thus the strategy properly applied is the proper competition strategy to be grown and built, (d) Based on proper competing strategy, in this case growth and coaching strategy, they can be applied to marketing mix strategy (7P): product, price, promotion and distribution, management process, personal and physical evidence.

Recommendations. For traditional market managers (a) They need to create new product innovation that emphasizes on Balinese culture, to make it unique and different from modern retail, (b) Structuring better traditional markets, by classifying traders according to the type of merchandise sold, for instance wet stalls should be designated for vegetable and meat traders; seasoning and fruit stalls for fruit vendors; snack and staple stalls, and also food stalls, (c) The traders are not the only ones to manage, the market should also provide kiosks and open land for traders who do not get a place inside the stalls. The market should also be equipped with a number of public facilities, including parking lot, public washers and public toilets, (d) Maintaining alley separation, especially during big days, so that the buyers feel comfortable to shop at traditional markets, (e) Educating the traders about: 1) the importance of providing good, friendly and polite service to buyers, 2) good arrangement of stuffs to attract buyers, 3) sales promotion, for example gifts or bonus for certain purchases, 4) determination of more competitive prices with modern retail, 5) fast service, 6) maintenance of clean environment. For Government: (a) They need to tighten the regulation on the opening permit for modern retail, so traditional markets will still be able to grow, (b) Developing 'market school' which is already done by Denpasar City Government on an ongoing basis for all traders in traditional markets, (b) Revitalizing all traditional markets in Denpasar City so that the traditional markets are not only some place for sale and purchase transactions, but also for tourism object for foreign tourists enjoying their holiday in Bali, as already done in Sindu (Sanur) market, (c) Always monitoring the market price, especially for the basic needs of consumers to make consumers feel satisfied, (d) Always conducting inspection to the scales in traditional markets to avoid buyers' loss, (e) They need to provide ease in access to financial resources to enable the traders to further develop.

References

- Ahmed, A.M., M. Zairi., & Almarri, K.S., (2006), "SWOT analysis for Air China performance and its experience with quality", *Benchmarking: An International Journal*, Vol. 13 No. 1/2, 2006 pp. 160-173.
- Alonso, A.D., (2017) "An exploration of Cava wineries: a resource-based approach", International Journal of Wine Business Research, Vol. 29 Issue: 1, pp.20-36.
- Amado, A., Dalelo, A., Adoment, M., & Fischer, D., (2017) "Engaging teacher educators with the sustainability agenda: A case study of a pilot professional development program from Ethiopia", *International Journal of Sustainability in Higher Education*, Vol. 18 Issue: 5, pp.715-737.
- Arruda, G.M., & Krutkowski, S., (2015)"Arctic governance, indigenous knowledge, science and technology in times of climate change: self-realization, recognition, representativeness", *Journal of Enterprising Communities: People and Places in the Global Economy*, vol 13, No 2, pp 25-35.
- Aznar, S., & Roig, E., (2017) "A legal perspective of current challenges of the Spanish residential rental market", *International Journal of Law in the Built Environment*, Vol. 9 Issue: 2, pp.108-122.
- Balasubramanian, G., & Sarkar, S., (2017) ""How has the dark knight risen?" Chronicle of union revitalization from India", Employee Relations, Vol. 39 Issue: 5, pp.660-682.
- Blundo, D., Muiña, F., Hoyo, A., Riccardi, M., & Politi, A., (2017) "Sponsorship and patronage and beyond: PPP as an innovative practice in the management of cultural heritage", *Journal of Cultural Heritage Management and Sustainable Development*, Vol. 7 Issue: 2, pp.147-163.
- Botschen, G., and Wegerer, P.K., (2017) "Brand-driven retail format innovation: a conceptual framework", *International Journal of Retail & Distribution Management*, Vol. 45 Issue: 7/8, pp.874-891.
- Bowers, C., Parris, D., Galperin, B., (2017) "Which came first, the chicken or the egg?: Exploring the relationship between entrepreneurship and resilience among the Boruca Indians of Costa Rica", Journal of Enterprising Communities: People and Places in the Global Economy, Vol. 11 Issue: 1, pp.39-60.
- David, F., (2011), Strategic Management, Manajemen Strategis, Konsep. Salemba Empat, Jakarta.
- Denning, S., (2017) "The next frontier for Agile: strategic management", Strategy & Leadership, Vol. 45 Issue: 2, pp.12-18.
- Dikova, D., Witteloostuijn, A., & Parker, S., (2017) "Capability, environment and internationalization fit, and financial and marketing performance of MNEs' foreign subsidiaries: An abductive contingency approach", Cross Cultural & Strategic Management, Vol. 24 Issue: 3, pp.405-435.
- El-Bassiouny, N.M., Wilson, J.W., & Esmat, S., (2017) "An Islamic macromarketing perspective on sustainability", *Journal of Islamic Marketing*, Vol. 8 Issue: 2, pp. 187-203.

- Gebauer, H., Haldimann, M., Saul, C., (2017) "A typology for management innovations: Analyzing the actual state of art and conducting case study research", *European Journal of Innovation Management*, Vol 41, No 2, pp 311-321.
- Hamilton, K., and Alexander, M., (2016); ""From naught to nowhere": spatial, temporal and social dimensions of a 'destination-inmotion'", European Journal of Marketing, Vol 10 No 4, pp 221-230.
- Haryanto, J., Kashif, M., Moutinho, L., & Pasharibu, Y., (2017) "What if the future never comes? Understanding consumer perceptions of future anticipatory efforts of brands", Asia Pacific Journal of Marketing and Logistics, Vol. 29 Issue: 3, pp.669-685.
- Holmes, K., & Knight, J., (2017) "The event and festival life cycle developing a new model for a new context", *International Journal of Contemporary Hospitality Management*, Vol. 29 Issue: 3, pp.986-1004.
- Kalpande, S.D., Gupta, R.C., & Dandekar, M.D., (2010), "A SWOT analysis of small and medium scale enterprises implementing total quality management", *International Journal of Business Management and Social Sciences*, Vol. 1, No. 1, pp. 59-64.
- Kotler, P., & Amstrong, G., (2012), Dasar-Dasar Pemasaran. Prenhalindo, Jakarta.
- Kotler, P., (2012), Marketing Management, Planning Analysis, Control, Prentice Hall, New York.
- Kumaraswamy, M., Mahesh, G., Mahalingam, A., Loganathan, S., Kalidindi, S., (2017) "Developing a clients' charter and construction project KPIs to direct and drive industry improvements", *Built Environment Project and Asset Management*, Vol. 7 Issue: 3, pp.253-270.
- Liu, D., (2017) "Development of a scale measuring the psychic income associated with hosting the Olympic Games", *International Journal of Sports Marketing and Sponsorship*, Vol. 18 Issue: 3, pp.298-313.
- Lukman M., Indiati, F., & Widayanti, T., (2012), "Kajian Model Pengembangan Pasar Tradisional". Buletin Ilmiah Vol 14 No 1, pp. 1 –44.
- Mattila, M., (2017) "Coping with friction during technology commercialisation", IMP Journal, Vol. 11 Issue: 2, pp.251-273.
- Michael, T.E., Fowlds, D.E., & Shepherd, I., (1995) "Renaissance: a case study in brand revitalization and strategic realignment", *Journal of Product & Brand Management*, Vol. 4 Issue: 3, pp.19-26,
- Mohamed, R., Boyle, R., Yang, A., & Tangari, J., (2017) "Adaptive reuse: a review and analysis of its relationship to the 3 Es of sustainability", Facilities, Vol. 35 Issue: 3/4, pp.138-154.
- Pal, R., & Aneja, A.P., (2017) "Ambidexterity drivers of value-creation and appropriation in business models: An explorative study from DuPont", Research Journal of Textile and Apparel, Vol. 21 Issue: 1, pp.2-26.
- Paramita, A.A.M.P., & Ayuningsasi, I., (2013), "Effektivitas dan dampak program revitalisasi pasar tradisional di Pasar Agung Peninjoan". E-Journal EP Unud, Vol 2, No 5, pp 233-243.
- Pearce, J., & Pearce, P.L., (2017) "Retro-methodologies: insights for city tourism research", International Journal of Tourism Cities, Vol. 3 Issue: 1, pp.17-29.
- Pisano, V., Faraci, R., Cabiddu, F., & Picone, P., (2017) "Internationalization of firms: revitalizing the board of directors after a cross-border acquisition", *Management*

- Research: Journal of the Iberoamerican Academy of Management, Vol. 15 Issue: 1, pp.65-82.
- Rangkuti, F., (2003), Analisis SWOT Teknik Membedah Kasus Bisnis. PT. Gramedia Pustaka Utama, Jakarta.
- Rangkuti, F., (2003). Riset Pemasaran, Gramedia Pustaka Utama, Jakarta.
- Secundo, G., Schiuma, G., & Passiante, G., (2017) "Entrepreneurial learning dynamics in knowledge-intensive enterprises", *International Journal of Entrepreneurial Behavior* & Research, Vol. 23 Issue: 3, pp.366-380.
- Secundo, G., Vecchio, P., Schiuma, G., & Passiante, G., (2017)" Activating entrepreneurial learning processes for transforming university students' idea into entrepreneurial practices", *International Journal of Entrepreneurial Behavior & Research*, Vol. 23 Issue: 3, pp.465-485.
- Sheth, J., (2017), "Revitalizing relationship marketing", Journal of Services Marketing, Vol. 31 Issue: 1, pp.6-10, https://doi.org/10.1108/JSM-11-2016-0397
- Simamora, B., (2004). Riset Pemasaran, Gramedia Pustaka Utama, Jakarta.
- Simone, G, & Tunisini, A., (2017) "Formalizing in business networks as a tool for industrial policy", *IMP Journal*, Vol. 11 Issue: 1, pp.91-108.
- Sotiriadis, M., (2017) "Pairing intangible cultural heritage with tourism: the case of Mediterranean diet", *EuroMed Journal of Business*, Vol. 12 Issue: 3, pp.269-284.
- Turker, D. & Ozmen, Y., (2017) "Linking values and ideologies: a scale of managerial social responsibility values", Journal of Global Responsibility, Earlycite.
- Umar, H., (2001). Strategic Management In Action, Gramedia Pustaka Utama, Jakarta.
- William, W.,, Tong, D., & Goh, G., (2014) "Revitalisation of the Old Township of Ipoh, Malaysia", *Journal of Place Management and Development*, Vol. 7 Issue: 1, pp.57-73.

03_Development and Revitalization Strategies for Traditional Markets in Bali

Mar	kets in Bali	
ORIGIN	ALITY REPORT	
_	6% 11% 5% 7% RITY INDEX INTERNET SOURCES PUBLICATIONS STUDENT P	APERS
PRIMAR	RY SOURCES	
1	Submitted to Fort Valley State University Student Paper	3%
2	www.abdc.edu.au Internet Source	3%
3	emeraldinsight.com Internet Source	2%
4	www.emeraldgrouppublishing.com Internet Source	1%
5	"Development strategies to leverage a unique cultural shopping environment", Strategic Direction, 2018 Publication	1%
6	text-id.123dok.com Internet Source	1%
7	Budi, Istatuk, W.D. Bhayangkara, and Isti Fadah. "Identification of Problems and Strategies of the Home-Based Industry in	1%

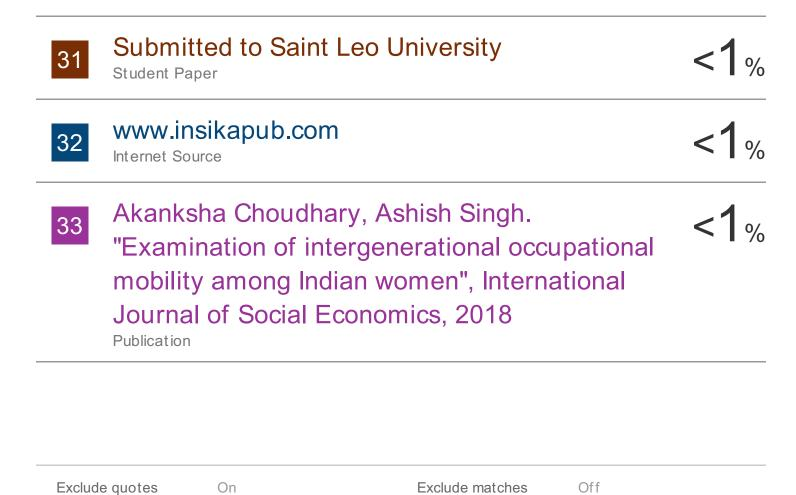
Jember Regency", Agriculture and Agricultural

8	Submitted to University of Johannsburg Student Paper	1%
9	Submitted to Postgraduate Schools - Limkokwing University of Creative Technology Student Paper	<1%
10	Mohamed Ismail Sabry. "Could formalized State Business Relations lead to economic growth? Business participation, government representation and institutions", International Journal of Social Economics, 2018 Publication	<1%
11	library.binus.ac.id Internet Source	<1%
12	Submitted to Belhaven College Student Paper	<1%
13	Senakpon Kokoye, Joseph Molnar, Curtis Jolly, Dennis Shannon, Gobena Huluka. "Farmer knowledge and willingness to pay for soil testing in Haiti", International Journal of Social Economics, 2018 Publication	<1%
14	docplayer.net Internet Source	<1%

15	Student Paper	<1%
16	versys.uitm.edu.my Internet Source	<1%
17	"AAE volume 50 issue 3 Cover and Front matter", Journal of Agricultural and Applied Economics, 2018 Publication	<1%
18	repositori.uji.es Internet Source	<1%
19	Submitted to Istanbul Bilgi University Student Paper	<1%
20	Submitted to Institute of Graduate Studies, UiTM Student Paper	<1%
21	Aisling O'Donnell. "Neoliberalism, ambiguity and the rise of populist movements", International Journal of Social Economics, 2018 Publication	<1%
22	Submitted to University of Witwatersrand Student Paper	<1%
23	www.joim.pl Internet Source	<1%

24	inclusion and socioeconomic development: gaps and solution", International Journal of Social Economics, 2018 Publication	<1%
25	Sucheta Agarwal, Usha Lenka. "Why research is needed in women entrepreneurship in India: a viewpoint", International Journal of Social Economics, 2018 Publication	<1%
26	"Factors affecting the food security and community welfare of farmer households in Sumatera, Indonesia", World Journal of Science, Technology and Sustainable Development, 2018 Publication	<1%
27	Junaid Ahmed, Mazhar Mughal, Inmaculada Martinez-Zarzoso. "They earn and send; we spend: consumption patterns of Pakistani migrant households", International Journal of Social Economics, 2018 Publication	<1%
28	smgads.sbejournal.com Internet Source	<1%
29	www.slideshare.net Internet Source	<1%
30	euromed2017.com	<10/

Internet Source



Exclude bibliography

On